

LIFELINKcentral[™] AED Program Manager

Contents

- Instructions to log an inspection for one AED at a time.
- Instructions to log an inspection for all AEDs at once.



To log an inspection for one AED at a time:

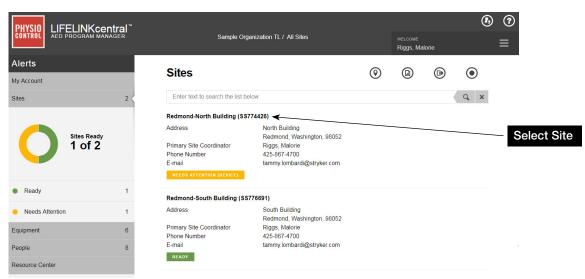
1 Visually confirm the AED(s) are ready for use based on the associated manufacturer operating instructions for a ready for use AED.

2 Log In

Log into LIFELINKcentral AED Program Manager

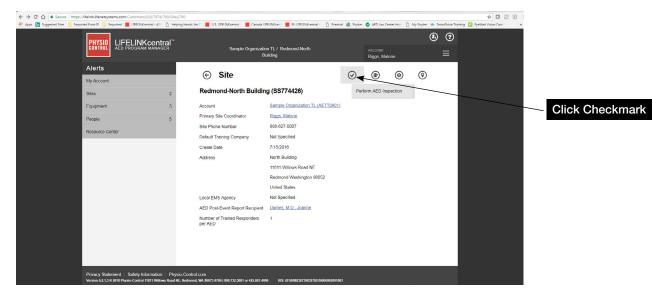
3 Select Site

From "Sites," select the site for which you would like to log the inspection (Redmond-North Building)



Back to contents

4 Click the checkmark to record an inspection



5 Select AED

Select the AED for which you are recording the inspection:

samaritan PAD 450P (IV563584)

Performed By	System
Readiness Time	Not Specified
Location	Front Lobby

NO DATA AVAILABLE

6 Verify information (Important for first inspection, optional for future inspections.)

Back to contents

Expand each section and verify the information.

Perform Inspection samaritan PAD 450P (IV563584)			×	
EQUIPMENT INFORMATION	←		\sim	Expand Costions
ACCESSORIES			\sim	Expand Sections
INSPECTION CHECKLIST			~	
Device Present Visible Damage Checklist state	✓ □ Ready		×	
Readiness Status	Ready			
NOTES			\sim	
		Submit	Cancel	

7 Confirm AED Readout

Proceed to inspection Checklist and confirm AED is ready for use:

Perform Inspection samaritan PAD 450P (IV563584)			×	
EQUIPMENT INFORMATION				
ACCESSORIES				
			~	Increation Checklist
Device Present Visible Damage Checklist state Readiness Status	Ready Ready		~	Inspection Checklist
NOTES			\sim	
		Submit	Cancel	

- a. Click the "Submit" button to submit your entries.
- b. The AED status will turn green for "Ready" confirming a successfully logged inspection:

samaritan PAD 450P (IV563584)	
Performed By	Riggs, Malorie
Readiness Time	3/15/2018 3:01 PM
Location	Front Lobby
READY	

You will be returned to the list view of the AED Inspection Schedule page. From there, repeat the steps above to perform a maintenance inspection on the next AED in the list.

To log an inspection for all AEDs at once:

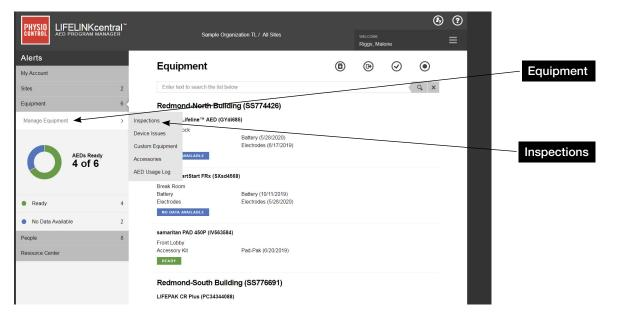
8 Visually confirm the AED(s) are ready for use based on the associated manufacturer operating instructions for a ready for use AED.

9 Log In

Log into LIFELINKcentral AED Program Manager.

10 Inspections

From "Equipment," click "Inspections" to see the inspection schedules for those AEDs for which you are responsible.



11 Inspection Schedules

Next, click on the inspection schedule to which you would like to navigate. In this example, we will click on "Redmond-North Building," to log an inspection for all AEDs affiliated with that schedule:

Inspection Schedules

Enter text to search the list below

Redmond-North Building (SS774426) Navagate to Schedule

AED Inspection Schedule

Person Responsible	Riggs, Malorie
Frequency	Monthly
Last Inspection Date	3/15/2018

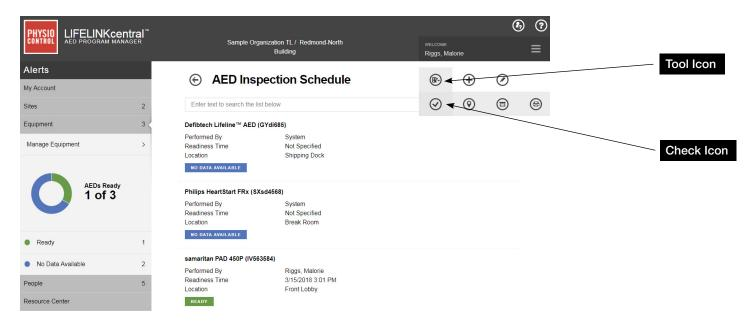
Redmond-South Building (SS776691)

AED Inspection Schedule

Person Responsible	Johnson, Robert
Frequency	Monthly
Last Inspection Date	3/9/2018

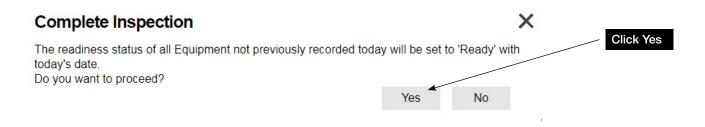
12 AED Inspection Schedule

Once you are on the landing page for the "Redmond-North Building" inspection schedule, click the tool to the right of the words "AED Inspection Schedule," and then click the "check" icon to log a check for all AEDs at once.



13 Confirm

The following prompt will appear, asking you to confirm you would like to update the readiness status of all AEDs associated with this schedule to "ready." Click "Yes" to complete the check:



Back to contents

14 Completed

You will be routed to the list view for all AEDs on that inspection schedule. The maintenance inspection for all AEDs under this schedule is complete, and all AEDs will show green for "Ready" with today's date; in this example, 3/15/2018:

AED Inspection Schedule

Enter text to search the list below

samaritan PAD 450P (IV563584)

Performed By Readiness Time Location Riggs, Malorie 3/15/2018 3:01 PM Front Lobby

READY

Defibtech Lifeline[™] AED (GYdi685)

Performed ByRiggs, MalorieReadiness Time3/15/2018 3:15 PMLocationShipping Dock

READY

Philips HeartStart FRx (SXsd4568)

Performed By Readiness Time Location

READY

Riggs, Malorie 3/15/2018 3:15 PM Break Room

Physio-Control is now part of Stryker.

For further information, please contact your Account Support Representative or call 888-627-0007