


*s*tryker

Restore with confidence

DuraMatrix-Onlay® PLUS



Characteristics

Application*: Onlay application.

Smooth side up, sponge side down (toward the brain)

Material: Purified type I

> collagen derived from bovine Achilles tendon

Hydration: Prehydrate in sterile


saline

Thickness: Approx 3.5mm thick

Resorbs in approx. **Resorption:**


8 weeks1,2

Part numbers and sizes



| Part number | Size | Units per |
|---------------|------------------------------------|-----------|
| DMOP11 | 1 in x 1 in (2.5 cm x 2.5 cm) | 1 |
| DMOP13 | 1 in x 3 in (2.5 cm x 7.5 cm) | 1 |
| DMOP22 | 2 in x 2 in (5 cm x 5 cm) | 1 |
| DMOP33 | 3 in x 3 in (7.5 cm x 7.5 cm) | 1 |
| DMOP45 | 4 in x 5 in (10 cm x 12.5 cm) | 1 |
| DMOP57 | 5 in x 7 in (12.5 cm x 17.5 cm) | 1 |

DuraMatrix-Onlay® Suturable



Characteristics

Application*: Suturable application.

Material: Intact bovine dermis

collagen derived from bovine Achilles tendon

Hydration: Prehydrate 1 minute

in sterile saline

Thickness: Approx 1.0mm thick

Resorption: Resorbs in approx.


38-40 weeks^{1,2}

Part numbers and sizes



| Part number | Size | Units per |
|-------------|----------------------------------|-----------|
| DMS11 | 1 in x 1 in (2.5 cm x 2.5 cm) | 1 |
| DMS13 | 1 in x 3 in (2.5 cm x 7.5 cm) | 1 |
| DMS22 | 2 in x 2 in (5 cm x 5 cm) | 1 |
| DMS33 | 3 in x 3 in (7.5 cm x 7.5 cm) | 1 |
| DMS45 | 4 in x 5 in (10 cm x 12.5 cm) | 1 |

DuraMatrix-Onlay®



Characteristics

Application*: Onlay application.

Purified type I **Material:**

collagen derived from bovine Achilles tendon

Hydration: Prehydrate 30 seconds in sterile saline

Thickness: Approx 0.6mm thick

Resorption:

Resorbs in approx. 6-9 months^{1,2}

DuraMatrix®



Characteristics

Application*: Onlay and suturable

application.

Material: Purified type I

collagen derived from bovine Achilles tendon

Hydration:

Prehydrate 5 minutes in sterile saline

Thickness: Approx 0.3mm thick

Resorption: Resorbs in approx.

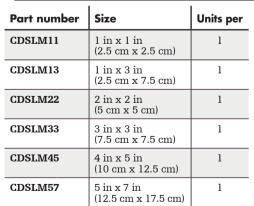
 $6-9 \text{ months}^{1,2}$

Part numbers and sizes



| Part number | Size | Units per |
|-------------|----------------------------------|-----------|
| CDSM11 | 1 in x 1 in (2.5 cm x 2.5 cm) | 1 |
| CDSM13 | 1 in x 3 in (2.5 cm x 7.5 cm) | 1 |
| CDSM22 | 2 in x 2 in (5 cm x 5 cm) | 1 |
| CDSM33 | 3 in x 3 in (7.5 cm x 7.5 cm) | 1 |
| CDSM45 | 4 in x 5 in (10 cm x 12.5 cm) | 1 |

Part numbers and sizes



References: 1. Rabbit duraplasty study: Data on file at Collagen Matrix, Inc. 2. The results of pre-clinical and in vitro studies may not be indicative of human clinical outcomes. *refer to respective IFUs for detailed application information

Craniomaxillofacial

This document is intended solely for the use of healthcare professionals.



A healthcare professional must always rely on his or her own professional clinical judgment when deciding whether to use a particular product when treating a particular patient. Stryker does not dispense medical advice

SDL 04/2020 SMACC Number Copyright © 2020 Stryker











Distributed by: Stryker Leibinger GmbH & Co. KG Bötzinger Straße 41 79111 Freiburg